DEANSTEEL Opens and Frames

Marine Doors and Frames

B15

SPECIFICATIONS

Frame 16GA. Cold-rolled steel
Door 18GA. 1 3/4-in thick
Paint Prime painted

Hinges Stainless Steel Sealed Ball-bearings

IMO

Insulation Marine Mineral Wool
Lock Cylindrical Lock Grade 2

OPTIONS

Door Types F; L; N; V; VL; NKOL; VKO

Frame 14GA.

Paint Baked Enamel

Stainless Steel Type 316L ASTM A240 / A240M Galvanized Steel ASTM A653/A653M-A60

Jaivanized Steel ASTIVI A003/A003IVI-A0

Vision Panel Contraflam

Hinge Stainless Steel Continuous Pin

and Barrel w/SS Bearings

Lock Mortised Lock

Stainless Steel Panic Device

Customizations Size, Hardware, Features, and

Weather-tight Applications

Louver Stainless Steel 300 sq. CM Free Air

CERTIFICATIONS

IMO / FTP U.S.C.G. #164.136/9/1 U.S.C.G. #164.136/130/0 ABS #11-HS793900A-PDA





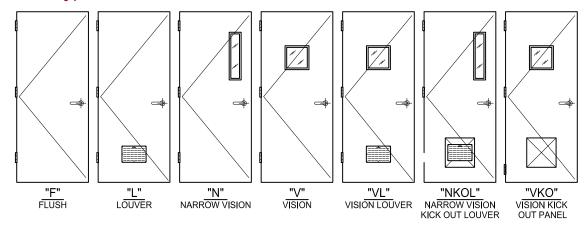




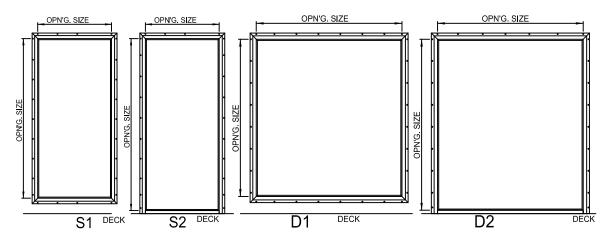


IMO

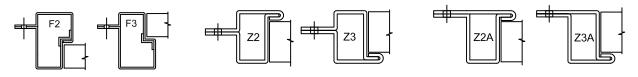
Door Types



Frame Elevations



Frame Types



FLANGE MOUNTED FRAMES

